Planner

Prepare your work and plan your Inspection

Inspect with confidence



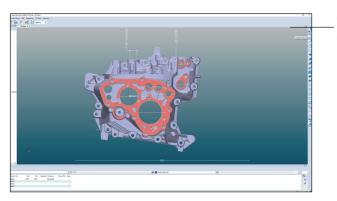
www.metrologic.group

PlannerX4: Prepare Your Work and plan your Inspection

- Offline Preparation of your measurements process with Planner X4
- Identify which features you want to measure
- Compute using basic 2D, embedded PMI data or also importing different inspection planning files (proprietary or standard ones like QIF)

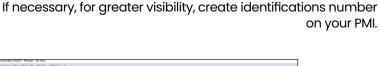
2/ Create Identifications Numbers

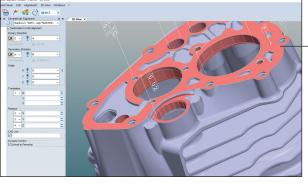
- Import any CAD file, any data
- Prepare the features to be measured
- Prepare View and Report



1/ Inspection Plan Collector


Thanks to the Inspection Plan Collector, build the inspection plan in one-click! All the features will be define on the Features Database.





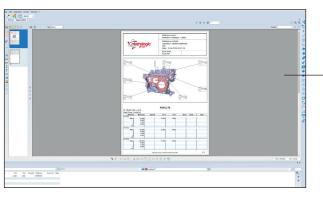
3/ Alignment Creation

Choose the type of alignment you wish to apply to your control and select the reference elements. Model 3-2-1, Geomatrical, Best-Fit, you have the hand.



4/ Views Creation

Prepare yours stickers and views directly with PlannerX4. Customize your stickers as you wish, to get the view that suits you best.



5/ Reports Creation

Embedded within the Working Session, create your reports choosing your layout, and structuring the report as you wish. Add photos and results using Drag & Drop.

